

RESURNITURES & SOFAS

INDEX

Totem	6	Nord Chair	66
Ada	8	May	68
Kuz	10	Maya	70
Kuz-S	12	Orbit	72
Manta	14	Sar	76
Tur	16	Best	78
Nord	18	Ese	84
Joy	20	Barı	88
Lisa	22	Toy	90
Mod	24	Ika Stool	92
Veni & Veni-S	26	Roy Stool & Chair	94
Neo	28	Norm	98
Ren	30	Plan	100
Plaza	32	Forma	102
Park	34	Rio	104
Poz	36	M - Link	106
Yaka	38	Link	108
Koza	40	Delta	114
Mola	42	Delta - K	116
Pay	44	Mira	118
Thames	46	Carot	120
Tone	48	Fera	122
Tone-S	50	Tagix	124
Salt	52	Eta	126
Zen	54		
Beam Bank	56		
Bari Bench	58		
Mody	64		

DESIGN ITSELF OR CHOOSING A DESIGNED OBJECT IS ABOUT HAVING A REFINED PERCEPTION. WITH THE PRODUCT, ALL ASPECTS OF LIFE SHOULD BE DESIGNED AND PLANS SHOULD BE MADE TO INCREASE THE QUALITY OF LIFE.

To communicate and shape the relationship between the producer and the end-user, based on utility, is the duty of the designer.

The designer is obliged to be aware of moral responsibility for all processes. To Zivella, the product is a communicative tool between the producer and enduser, that prioritizes human.

For Zivella, the product should be "significant" to itself while stay as a relatively less significant detail of the whole process. Zivella is not only a design firm, it is a structure designed together with its surroundings that share the same values. Zivella produces human-focused value and works for continuous change.

DESIGNERS



Alp Nuhoğlu



Burak Koçak







Burak Yeşilyurt Oğuzhan Abdik Setsu & Shinobu ITO



COMFORT IS THE CONSTANT TREND

The chair you sit on to work at the office, a pouffe you spot for a flash face-to-face or the unit you rest at the lobby before you start your meeting... What is common about these in Zivella is comfort.

And of course, the functionality and sleek design fine-tuned according to your needs.

SOFAS & ARMCHAIRS





It is designed to bring movement and vitality to the space it is placed in, with its extraordinary look. Its captivating color choices make this design ready to take place in offices with character and stylish.




Ada is a proud member of Retro design movement.



Its meticulously designed quilted details and solid wood legs gracefully carries the 60s style to our day. In executive offices, common areas or private houses, it draws attention in any space with its exclusive and colorful look.







Every space deserves elegance.




With its dimensions, Kuz - S is created to adapt diverse spaces easily. Its smooth design makes it a perfect choice for various uses like an elegant resting space in private residences or a cozy corner in waiting halls.






Genial, amiable and inviting.

Manta's exclusive design is gladly inviting you to a warm conversation. Born from the imagination of the world-famous designers, Setsu & Shinobu Ito, Manta represents the ease of communication with its comfortable and smooth form. It can be equipped with metal or wood legs according to your taste.







Design by Alp Nuhoğlu, 2016







The feeling of belonging..

Joy is designed to give a positive and strong character to spaces and make communication easier with its solid look and elegance. Its natural curves and fluid design elements, Joy enhances the coziness of the room and feels like a home-like corner. It radiated the perfect integrity solid wood legs and with various pastel-toned color choices for the upholstery.



Make a strong impression.



With its modern and fine lines, and elegant wooden legs, Lisa is perfect for executive offices. And if you think the common spaces needs a classy touch, Lisa is what you need.



Having a confident and happy attitude, Mod is created to enhance the mood in the new generation offices.



A center of attention with its cubic form and energetic design, Mod is available in various fabrics and colors, as well as wooden and metal leg options.



A special space.



Veni-S has an exclusive presence with its modern design. With its high body and armrests enfolding the person, it radiates a friendly and sincere air.

Achieving perfect harmony with its metal legs, Veni-S is ideal for creating an exclusive corner in offices and waiting halls.







The gentle and perfect combination of metal and leather...



With its special design giving a deep sense of refinement and richness, Ren is ideal to meet the needs of comfort in executive offices furnished with elaboration.



Through leanness, Plaza is designed to provide comfort in any size.



It fits in any space with its timeless look, and gives functionality with its movable table attachment.



Concentrating has never been easier!



Available in high, low, single and double, Sofa is created with dynamically in order to provide a rich aesthetic along with its comfort, the high-back option designed specifically to create a small but private area that allows the user to concentrate even in crowded spaces.



A reliable retreat with a positive aura and character...



The natural wooden back detail gives Poz a warm yet eye-catching visual touch. The sofa design which enables a closer communication also provides comfort with leather and fabric alternatives.



It is a conformist!





Standing out with it lean design, Yaka is created to be an office chair that adapts to its surroundings with its timeless line. Open for different combinations, Yaka's super power is being the most comfortable corner of the office or even a lobby.



Smooth, striking and innovative.



With its smooth yet powerful design, Koza is always the star of your space. Achieving to present simplicity with comfort with perfect integrity, Koza is created to radiate an innovative and modern air especially with its vibrant colors.



Mola is calm and coherent in a nut shell.



Its special design that enables various sitting arrangements possible makes Mola an essential part of open concept offices, which have to be flexible according to changing needs. It is extremely productive with its design allowing it to make as many special combinations as possible.



Single, double, triple or with even more seats in offices or lobbies...



The more Pay placed side by side, the more colorful it becomes. Pay has a modular, cheerful and functional design that can be combined infinitely and just according to your needs.









Radiating a cordial mood to the space with its stance and vivacity, Tuna is designed to create a comfortable corner in offices or waiting halls. Providing a sweet harmony especially with warm colors, Tuna can be used for different purposes with its armrest and separate puff.













Zen is designed specifically create a real recreational area in the offices and lobbies, with its lean and integral design. With its five different sizes available, Zen brings a soft and calm touch to spaces.









Every detail in Bari Bench is designed to meet all the needs of the communication age.

The tiny charging unit, which is in harmony with the design of the bench makes life much easier.



THE ANATOMY OF COMFORT

Zivella knows how important health and comfort is, and how they are inseparable from each other. Each chair the company imagines and creates is a manifestation of this idea. Ergonomic features that are carefully considered with a people-oriented approach, upholsters and details that reflect our high quality standards are what you will find in Zivella's office chairs and chairs.

CHAIRS



Mody is enhanced with a special cast to last long.



It provides an uninterrupted comfort with its specially designed back and armrests. Considering its compact design and minimal size, it is perfect for small lobbies.



Appealing to a refined sense of style.



Nord chair is a unique combination of metal, wood and fabric. Providing a freedom of movement with its wheeled legs, the ergonomically designed chair is ready to face the difficulties of a busy work life.





With its vibrant and dynamic form, May is designed in line with the characteristics of today's new generation workspaces and offices. Its body providing a comfortable sitting experience, moving metal legs and convenient arm rests make it an ideal chair for long-term use. Furthermore, May stands out in an otherwise ordinary office environment especially with its lively fabric colors.



Some designs grace the space.





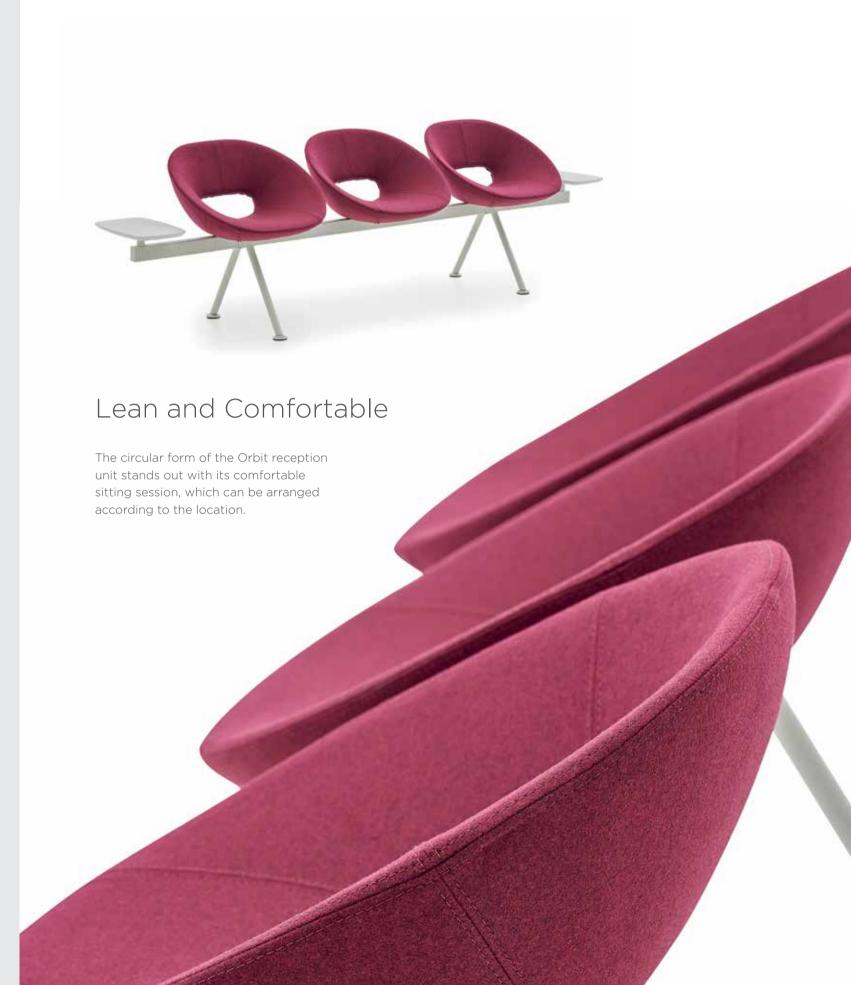
Modern and elegant.



Orbit's character incorporates the design lines of next generation offices. Standing out with its round lines, comfortable sitting and simplicity,

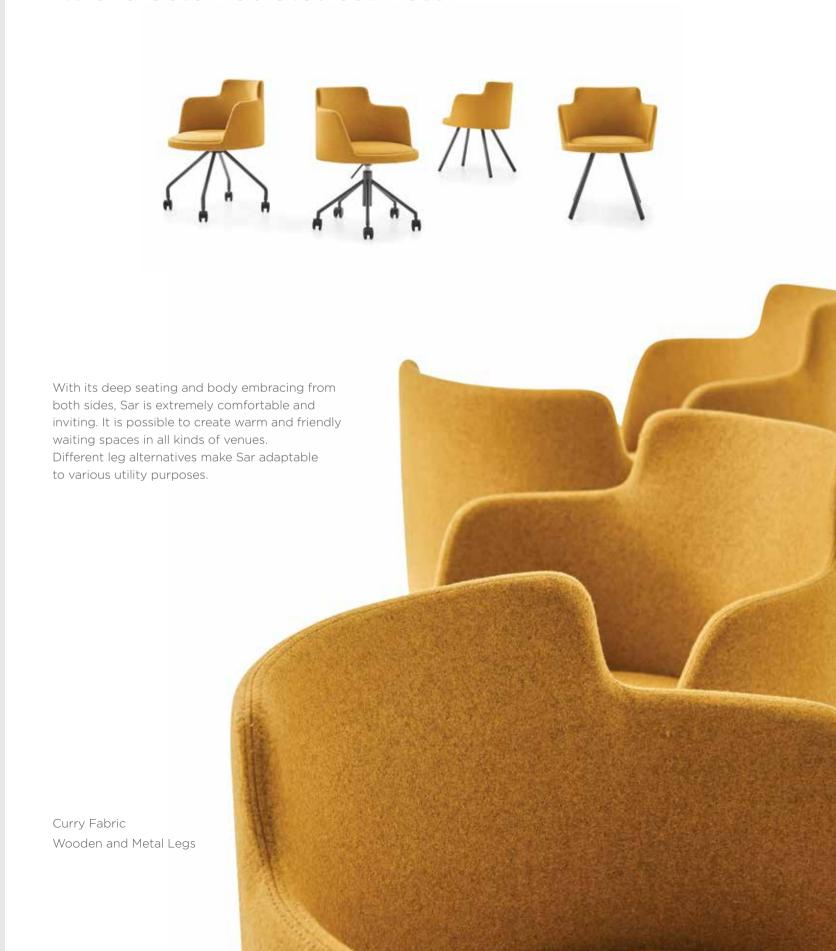
Orbit creates new forms through its different wheeled leg options.







Its character radiates coziness.








Best is the embodiment of the finest features that an office chair is expected to include. Provided with moving or fixed legs for different purposes, optional arm rests can also be added to this functional office chair. Giving a modern and harmonious feeling with its metal legs and fabric upholstery, Best adapts to every space perfectly with its ideal size.

Comfortable, simple and practical.







Simple and Convenient.



Designed for offices, hospitals, schools, terminals and new workplaces, the Best waiting unit is comfortable, simple and convenient.



ESE

Design by Z Design Team, 2017

Comfort is also included in the design.



Ese Family is designed to completely support the body, and specifically to provide the ideal comfort even during long sitting requirements.

Comfort is a part of design.

With colorful fabric surfaces and metal body details, Ese office chairs are great for any kind of new generation working space.









The source of joy for offices.



With its modern and extraordinary lines, Toy is ready to cheer up your office environment. Toy's aesthetic, simple and smiling design makes it the perfect object that lightens the mood in a busy work day.







Ergonomy and comfort.



Roy's design is enhanced with a special molding on the sitting surface and back that provides an ergonomic comfort. And its thin metal legs carry it to a higher level with strength and elegance. With adjustable leg length, Roy is an ideal solution for both seminar halls and cafés, as well as tiny lobbies.

STYLISH AND FUNCTIONAL FURNITURE...

With Zivella's solutions for executive offices, you can now create comfortable and beautiful customized spaces.

EXECUTIVE DESKS




Innovative elegance.





This inspiring timeless design adds style and elegance to the workspace. The clean lines and simple beauty enhance the charm and appeal of the range.

Available in a wide range of colours and fabrics, made by hand at the Istanbul manufacturing plant.





In an environment where an executive spends more time in than at home, has long hours of meetings during the day and overcome crisis, Plan functions exactly as expected, and more.

The round cabinet fixed to the table serves as a desk-side element with its large drawers and useful surface. Plan bookshelf can be used either as a separator or a storage space,

according to the needs and preferences. Plan represents the ease in communication through perfectly blending two distinct geometrical forms its design.





It is designed to reflect the characters of the managers who know what they want with their determined and clear stance. The nobility of wood is differentiated by its lean and strong lines.





Rio creates a rich ambiance with its melamine and leather options. And provides a specious and tidy desktop thanks to the power and cable connections located in the storage unit fixed on the side of the desk.









The Link office system gives the opportunity to be creative in smaller working areas. With its strong modular structure, it allows you to have both space and privacy at the same time.



COMFORT IN YOUR OFFICE

Offering you a wide range of variety in all forms, fabrics and colours.

TASK CHAIRS



Detailed craftsmanship.



This classic design offers, style and practicability in a wide range of fabrics and colours. Offering an ultra-comfortable sitting experience with its exclusivity designed body.





Dignity and simplicity stand out in Delta - K's design character.





Mira is specially designed for daily intensive use. It is produced to provide a holistic solution for office and all work areas with its different usage options which are provided with its robust or fixed legs.







Colorful and Compatible.



With various color combinations that can be used in the seat and back, Fera easily adapts to the working environment.





Available in two options as executive and operational, Tagix is ideal for workspaces where work hours are long and ergonomics is essential.





Design by Z Design Team













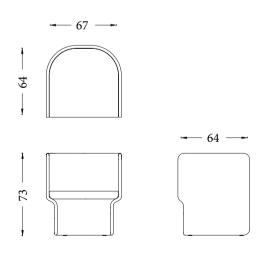
FACT SHEETS

TOTEM ARMCHAIR



- * Over metal carcase polyhuretane monobloc cast foam body & cushion.
- * Artificial leather fabric options.



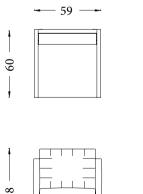


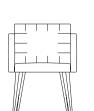




- * Over metal carcase polyhuretane monobloc cast foam body & cushion.
- * Polished OAK massive legs. (on the BRK1450)
- * Polished BEECH massive or lacquared paint wood leg (on the BRK1451 model)
- * Artificial leather fabric options.









PAY CHAIR



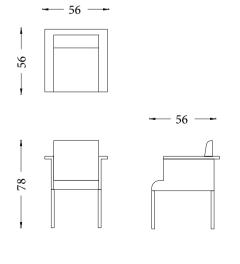
- * Beech massive skeleton.
- * Elektrostatic paint coating 17mm diameter cnc twist metal leg.
- * Back& seat 32DNS soft grey foam.
- * Artificial leather fabric options.
 - BRK 1101

 -63
 -68
 -68
 -68
 -68
 -68
 -68
 -68
 -68
 -68
 -68
 -68
 -68
 -68
 -68
 -68
 -68
 -68
 -68
 -68
 -68
 -68
 -68
 -68
 -68
 -68
 -68
 -68
 -68
 -68
 -68
 -68
 -68
 -68
 -68
 -68
 -68
 -68
 -68
 -68
 -68
 -68
 -68
 -68
 -68
 -68
 -68
 -68
 -68
 -68
 -68
 -68
 -68
 -68
 -68
 -68
 -68
 -68
 -68
 -68
 -68
 -68
 -68
 -68
 -68
 -68
 -68
 -68
 -68
 -68
 -68
 -68
 -68
 -68
 -68
 -68
 -68
 -68
 -68
 -68
 -68
 -68
 -68
 -68
 -68
 -68
 -68
 -68
 -68
 -68
 -68
 -68
 -68
 -68
 -68
 -68
 -68
 -68
 -68
 -68
 -68
 -68
 -68
 -68
 -68
 -68
 -68
 -68
 -68
 -68
 -68
 -68
 -68
 -68
 -68
 -68
 -68
 -68
 -68
 -68
 -68
 -68
 -68
 -68
 -68
 -68
 -68
 -68
 -68
 -68
 -68
 -68
 -68
 -68
 -68
 -68
 -68
 -68
 -68
 -68
 -68
 -68
 -68
 -68
 -68
 -68
 -68
 -68
 -68
 -68
 -68
 -68
 -68
 -68
 -68
 -68
 -68
 -68
 -68
 -68
 -68
 -68
 -68
 -68
 -68
 -68
 -68
 -68
 -68
 -68
 -68
 -68
 -68
 -68
 -68
 -68
 -68
 -68
 -68
 -68
 -68
 -68
 -68
 -68
 -68
 -68
 -68
 -68
 -68
 -68
 -68
 -68
 -68
 -68
 -68
 -68
 -68
 -68
 -68
 -68
 -68
 -68
 -68
 -68
 -68
 -68
 -68
 -68
 -68
 -68
 -68
 -68
 -68
 -68
 -68
 -68
 -68
 -68
 -68
 -68
 -68
 -68
 -68
 -68
 -68
 -68
 -68
 -68
 -68
 -68
 -68
 -68
 -68
 -68
 -68
 -68
 -68
 -68
 -68
 -68
 -68
 -68
 -68
 -68
 -68
 -68
 -68
 -68
 -68
 -68
 -68
 -68
 -68
 -68
 -68
 -68
 -68
 -68
 -68
 -68
 -68
 -68
 -68
 -68
 -68
 -68
 -68
 -68
 -68
 -68
 -68
 -68
 -68
 -68
 -68
 -68
 -68
 -68
 -68
 -68
 -68
 -68
 -68
 -68
 -68
 -68
 -68
 -68
 -68
 -68
 -68
 -68
 -68
 -68
 -68
 -68
 -68
 -68
 -68
 -68
 -68
 -68
 -68
 -68
 -68
 -68
 -68
 -68
 -68
 -68
 -68
 -68
 -68
 -68
 -68
 -68
 -68
 -68
 -68
 -68
 -68
 -68
 -68
 -68
 -68
 -68
 -68
 -68
 -68
 -68
 -68
 -68
 -68
 -68
 -68
 -68
 -68
 -68
 -68
 -6



- * Over metal carcase polyhuretane cast foam body&cushion.
- * Electrostatic paint or chrome coating metal profile leg.
- * Artificial leather fabric options.



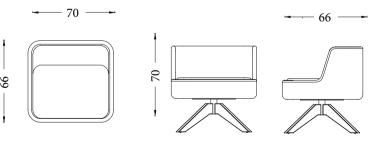


MOD CHAIR



- * Over metal carcase polyhuretane monobloc cast foam body & cushion.
- * Elektrostatic paint cnc cutting metal llama leg.
- * Polished beech massive leg. (On the Mod Vera models)
- * Artificial leather fabric options.



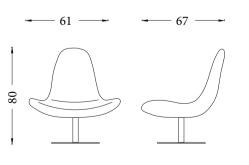


MANTA CHAIR



- * Over metal carcase polyhuretane monobloc cast foam body.
- * Electrostatic paint cnc cutting base metal sheet.
- * Artificial leather fabric options.





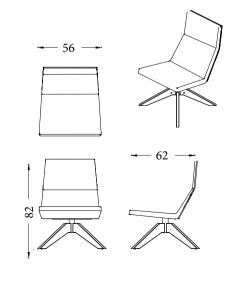
NORD CHAIR



- * Over metal carcase polyhuretane monobloc cast foam body & cushion.
- * Elektrostatic paint cnc cutting metal llama leg.
- * Polished milling cutter oak venered plywood papel back.
- * Polished beech massive leg. (On the Nord Vera models)
- * Artificial leather fabric options.









- * Adjustable height chrome or static paint metal cnc twist with five leg.
- * 2 Position Tilt mechanism.
- * Artificial leather or fabric upholestry monobloc polyhuretane cast foam.



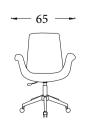






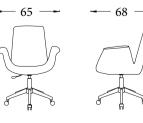












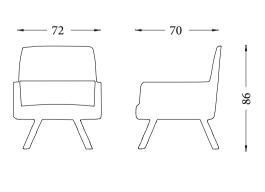


LISA ARMCHAIR



- * Cnc twist metal transmission skeleton.
- * 32DNS soft grey foam monoblock body with upholestry.
- * Feather foam upholestry back.
- * Polished beech massive leg.
- * Artificial leather fabric options.



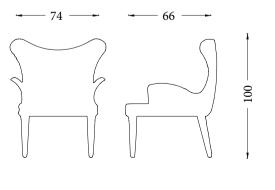


JOY ARMCHAIR



- * Over metal carcase polyhuretane monobloc cast foam body & cushion.
- * Elektrostatic paint cnc cutting metal llama leg.
- * Polished milling cutter oak venered plywood papel back.
- * Polished beech massive leg. (On the Nord Vera models)
- * Artificial leather fabric options.





VENI-S ARMCHAIR



- * Interior construction beech massive.
- * electrostatic paint coating, diameter 25mm,1,5mm thickness cnc twisted round pipe metal legs.
- * 32DNS soft gray seat and back foam.
- * 25 DNS soft feathered waist foam.
- * Artificial leather fabric options.



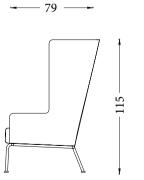


- * Interior construction beech massive.
- * electrostatic paint coating, Diameter 25mm,1,5mm thickness cnc twisted round pipe metal legs.
- * 32DNS soft gray seat and back foam.
- * 25 DNS soft feathered waist foam.
- * Artificial leather -fabric options.







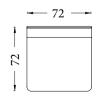


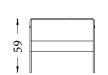
MOLA SOFA



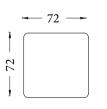
- * Polished milling cutter oak venered plywood papel back.
- * Beech massive skeleton.
- * Elektrostatic paint coating 17mm diameter outside construction.
- * Back& seat 32DNS soft grey foam.
- * Artificial leather fabric options.

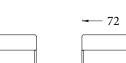


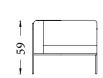














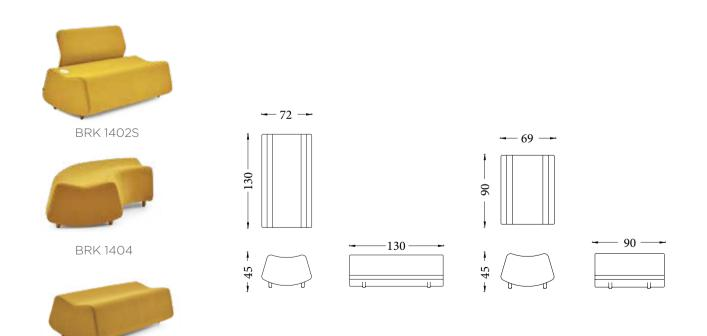
BARI BENCH SOFA



- * Beech massive skeleton.
- * Polished beech massive turning machine wood legs.
- * Back& seat 32DNS soft grey foam.

BRK 1403

* Artificial leather - fabric options.



SALT SOFA & ARMCHAIR

TONE SOFA

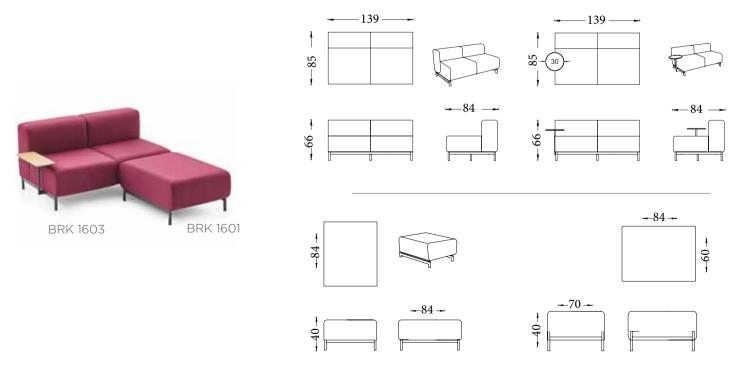


- * Beech massive skeleton.
- * Metal profile leg , elektrostatic paint or chrome coating.
- * Artificial leather fabric options.





- * Beech massive skeleton.
- * 25mm dia meter round pipe elektrostatic paint coating metal leg.
- * Cnc cutting feather foam back.
- * 32DNS soft grey foam seat .
- * Polished milling cutter oak venered side table.
- * Artificial leather -fabric options.

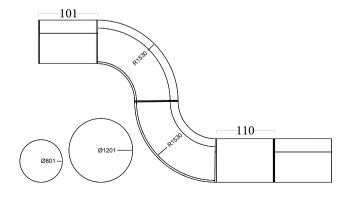


TONE SOFA



- * Beech massive skeleton.
- * 25mm dia meter round pipe elektrostatic paint coating metal leg.
- * Cnc cutting feather foam back.
- * 32DNS soft grey foam seat.
- * Artificial leather fabric options.

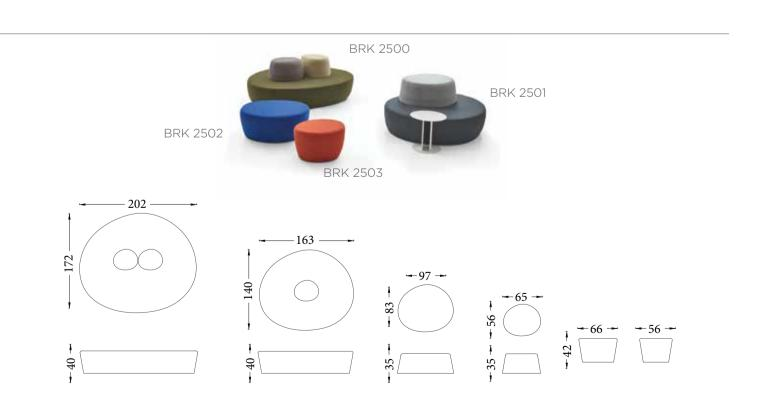




ZEN BENCH



- * Beech massive & plywood skeleton.
- * 32DNS soft grey foam seat&back.
- * Adjustable metal bingo leg.
- * Artificial leather fabric options.

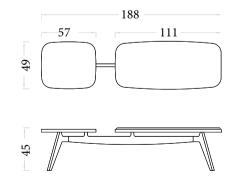


BEAM BANK



- * All wood parts oak massive.
- * 32DNS soft grey foam seat&back.
- * Artificial leather fabric options.

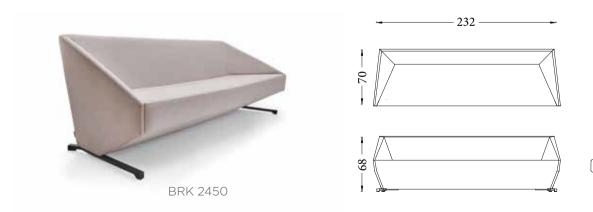




NEO SOFA



- * Beech massive skeleton.
- * Elektrostatic painted cnc cutting metal llama leg.
- * Back& seat 32DNS soft grey foam.
- * Artificial leather fabric options.

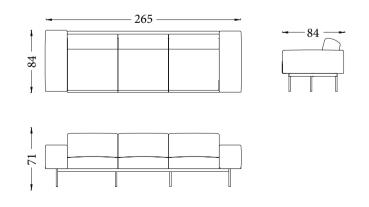


POZ SOFA



- * Beech massive skeleton.
- * Milling cutter oak veneered back wood.
- * Metal profile leg , elektrostatic paint or chrome coating.
- * Artificial leather fabric genuine leather options.

BRK 1053

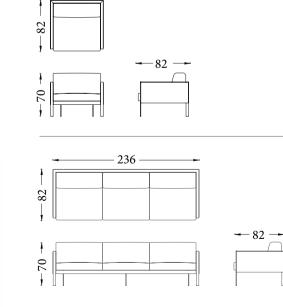






- * Metal construction.
- * Metal profile leg with Bronze coating.
- * Silicon back cushions.
- * Artificial leather fabric genuine leather options.





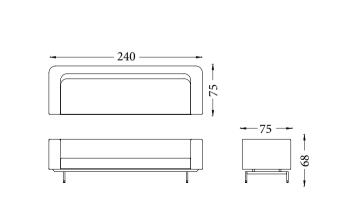
KOZA SOFA



- * Interior construction beech massive.
- * Electrostatic paint or chrome plated diameter 22mm 1.5mm thick metal pipe legs.
- * Back and session 32DNS soft gray foam.

BRK 2053

* Artificial leather - fabric options.







- * Beech massive skeleton.
- * Metal profile leg, elektrostatic paint or chrome coating.
- * Artificial leather -fabric options.
- * Feather foam & seat & cushions for back.



153

PARK SOFA &ARMCHAIR



- * Cnc twist 22mm dia meter metal pipe inside construction.
- * 19*2mm cnc twist elektrostatic paint metal legs.
- * Silicon back cushions.
- * Back& seat 32DNS soft grey foam.
- * Artificial leather fabric options.



PLAZA SOFA &ARMCHAIR



- * Beech massive skeleton
- * Elektrostatic paint or chrome coaitng metal llama legs
- * Back& seat 32DNS soft grey foam.
- * Artificial leather fabric options.
- * 25cm diameter 8mm melamine demount side table.

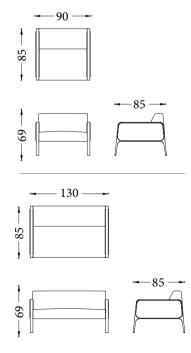


KUZ SOFA



- * Beech massive skeleton.
- * Polished OAK massive arm & leg wood.
- * Feather cnc cutting foam cushions for back.
- * Back& seat 32DNS soft grey foam.
- * Artificial leather fabric options.



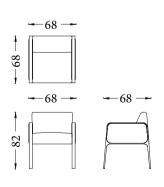


KUZ-S ARMCHAIR



- * Beech massive skeleton.
- * Polished OAK massive arm & leg wood.
- * Feather cnc cutting foam cushions for back.
- * Back& seat 32DNS soft grey foam.
- * Artificial leather -fabric options.





THAMES SOFA



- * Beech massive skeleton.
- * Back& seat 32DNS soft grey foam.
- * Construction inside metal support llamas
- * Elektrostatic painted cnc cutting metal llama leg.
- * Artificial leather fabric options.

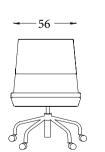


NORD CHAIR

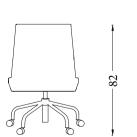


- * Polished milling cutter oak veneered playwood papel back.
- * Adjustable height chrome or static paint metal cnc twist with five leg.
- * 2 Position Tilt mechanism.
- * Artificial leather or fabric upholestry monobloc polyhuretane cast foam.









B 159



MAY ARMCHAIR




- * Height adjustable chrome or electrostatic painted metal star feet.
- * Single-lever tilt mechanism that provides up-down movement.

ESE

- * Chrome or electrostatic coating diameter 16mm thickness cnc twist pipe metal arms.
- * Plywood papel monoblock body with artificial leather or fabric upholstered.

- * Electratic paint coated or matt anodized aluminum injection star feet with height adjustment. (May study model)
- * Electrostatic painted metal four feet with plastic moving wheels. (May meeting model)
- * Single-arm Tilt mechanism that allows up-down movement.
- * Artificial leather or fabric upholstered metal carcass on cast polyurethane body and head.



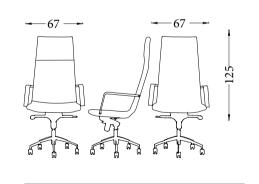


DELTATASK CHAIR

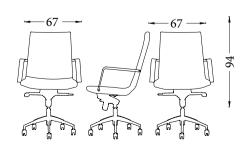


- * Height adjustable aluminum injection star foot.
- * Chrome plated U metal leg.
- * Swing mechanism. (In DATA GUEST model)
- * Fixed leg plastic bingo. (In DATA GUEST mode)
- * Aluminum fixed arm with upholstered padded or wood veneered pad.
- * Monoblock polyurethane cast sponge with artificial leather or fabric upholstery.







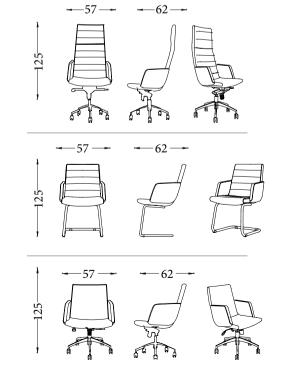


DELTA - K TASK CHAIR



- * Monoblock polyurethane cast sponge body.
- * Polyurethane cast sponge fixed arm.
- * Chrome-plated U-metal leg.
- * Leather-Fabric Size: 1,8 M





MIRA TASK CHAIR



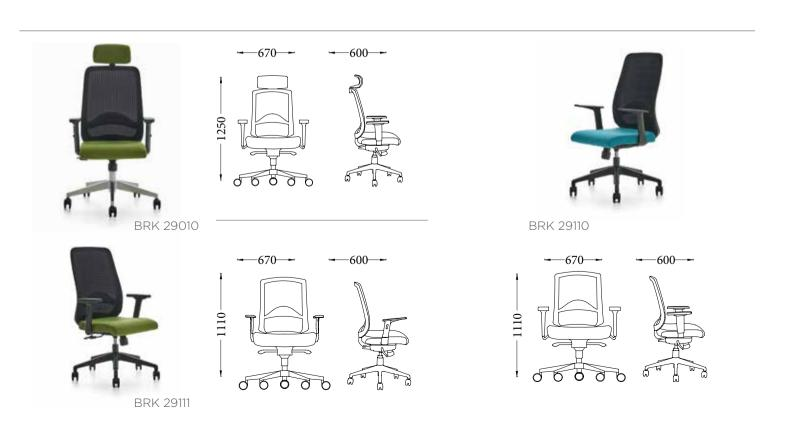
- * Adjustable head
- * Plastic injection back side with mesh fabric
- * Multitilt mechanism
- * Adjustable plastic arm to every side with PU Pad
- * Plastic star leg.
- * Fixed PP plastic arm.



CAROT TASK CHAIR



- * Height adjustable chrome or electrostatic painted metal star feet.
- * Single-lever tilt mechanism that provides up-down movement.
- * Chrome or electrostatic coating diameter 16mm thickness cnc twist pipe metal arms.
- * Plywood papel monoblock body with artificial leather or fabric upholstered.



FERA TASK CHAIR



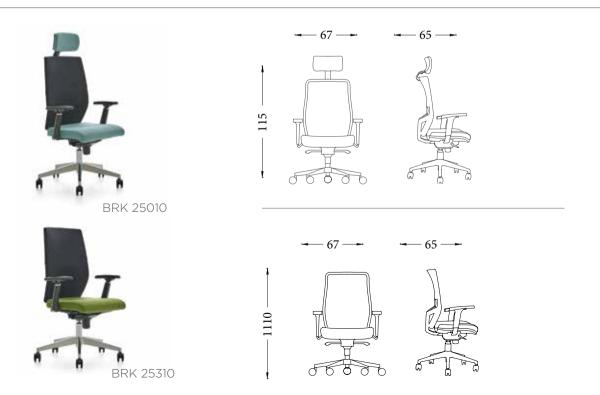
- * Adjustable head
- * Plastic injection back side with mesh fabric
- * Multitilt mechanism
- * Adjustable plastic arm to every side with PU Pad
- * Plastic star leg.
- * Fixed PP plastic arm.



TAGIX TASK CHAIR



- * Adjustable head (Manager model)
- * Adjustable height plasric arm with PU pad.
- * Adjsutable plastic star leg .
- * 3 Position lock Tilt mechanism
- * Plastic lumbar support

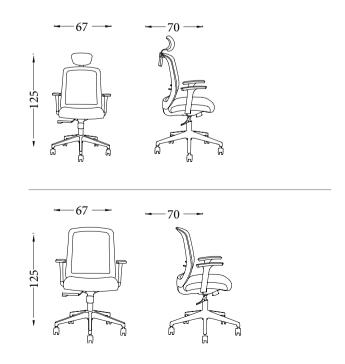


ETA TASK CHAIR



- * Adjustable head (Manager model)
- * Adjustable height plasric arm with PU pad.
- * Fixed PP plastic arm (on the fixed arm)
- * Adjsutable plastic star leg .
- * 3 Position lock Tilt mechanism
- * Plastic lumbar support
- * Fixed PP plastic arm





MAYA ARMCHAIR



- * Electratic paint coated or matt anodized aluminum injection star feet with height adjustment. (May study model)
- * Electrostatic painted metal four feet with plastic moving wheels. (May meeting model)
- * Single-arm Tilt mechanism that allows up-down movement
- * Artificial leather or fabric upholstered metal carcass on cast polyurethane body and head
- * Polished milling cutter oak venered plywood papel head back.




BEST CHAIR &ARMCHAIR



- * Height adjustable chrome or electrostatic painted metal star feet. (Best working model)
- * Single-lever tilt mechanism that provides up-down movement.
- * Electrostatic painted or chrome plated aluminum injection fixed arm. (Best working model)
- * Electrostatic painted diameter 28mm thickness cnc twist pipe wheel metal feet. (Best guest model)
- * PP plactic fixed arm integrated into metal skeleton. (Best guest model)
- * Electrostatic paint or chrome plating diamerter 12mm thickness cnc twist transmission metal foot. (Best chair model)
- * Artificial leather or fabric upholstered polyurethane monoblock.



BEST CHAIR &ARMCHAIR

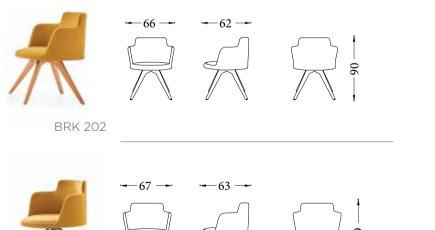


BRK 221

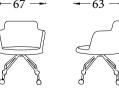
SAR ARMCHAIR



- * Adjustable height chrome or static paint metal 19 mm pipe with five leg. (Sar working model)
- * Single-arm Tilt mechanism that allows up-down movement. (Sar working model)
- * Electrostatic painted metal four feet with plastic moving wheels. (Sar meeting model)
- * Electrostatic painted metal four feet w/o wheels. (Sar waiting model)
- * Polished beech massive leg. (Sar waiting wooden leg model)
- * Artificial leather or fabric upholstered metal carcass on cast polyurethane body.











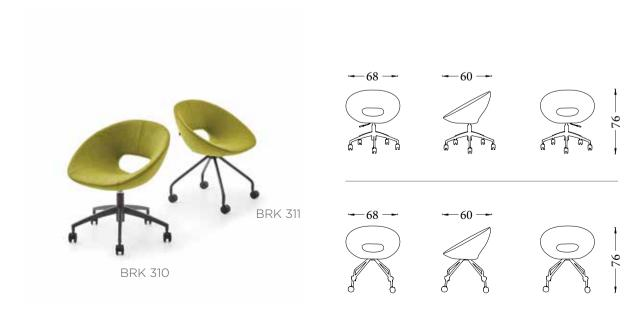




ORBIT CHAIR



- * Electrostatic paint coated or matt anodized aluminum injection star feet with height adjustment. (Orbit study model)
- * Electrostatic painted metal four feet with plastic moving wheels. (Orbit meeting model)
- * Single-arm Tilt mechanism that allows up-down movement.
- * Artificial leather or fabric upholstered metal carcass on cast polyurethane body.



BARI



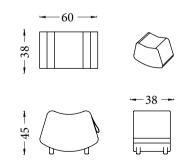
- * Over metal carcase polyhuretane cast foam body.
- * Artificial leather fabric options.
- * Rotary plastic legs with wheels.



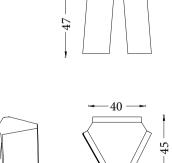


- * Over metal carcase polyhuretane cast foam body.
- * Adjustable metal bingo leg.
- * Artificial leather fabric options.







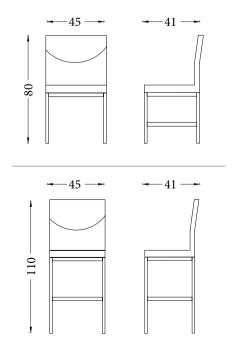


ROY CHAIR & STOOL



- * Over metal carcase polyhuretane cast foam monoblock body.
- * Polished beech massive leg. (BYB200)
- * Elektrostatic paint or chrome coating metal profile leg.
- * Artificial leather fabric options.



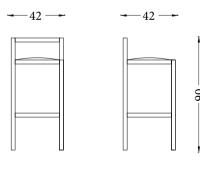






- * Polished oak massive wood skeleton.
- * Upholestry artificial leather or fabric over ply wood font.
- * Aluminum step metal.

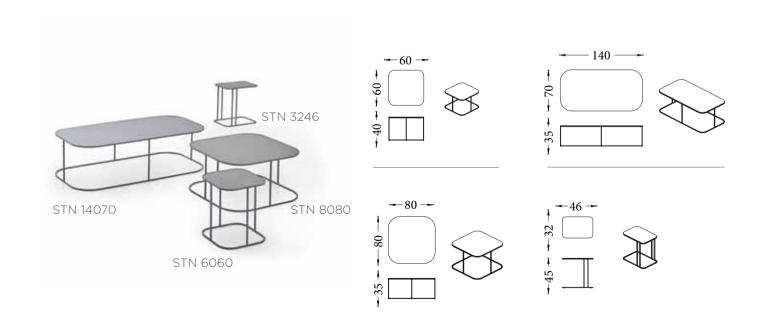




TIN COFFEE TABLE



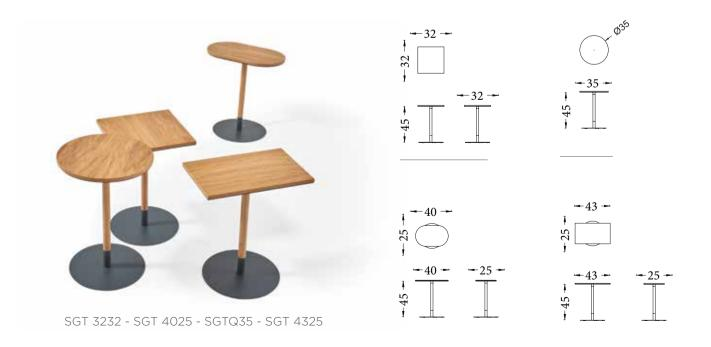
- * 8mm Melamine side table top.
- * Elektrostatic paint coating 10*10 cnc twist metal llama side table leg.



GITO COFFEE TABLE



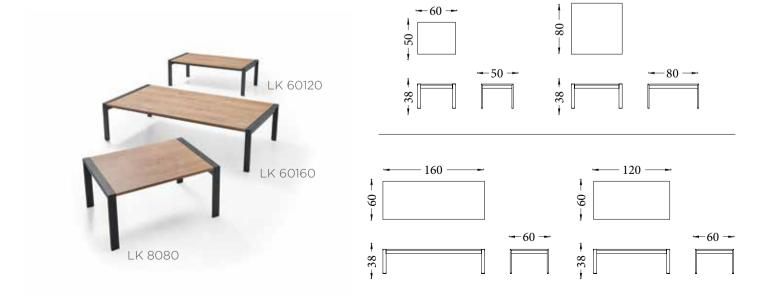
- * Polished oak veneered side table top.
- * Elektrostatic paint coating 3mm dkp metal sheet leg.
- * Polished oak massive body of side table.



LINK COFFEE TABLE



- * 18mm Polished wood veneer side table top.
- * 50*20mm elektrostatic painted metal profile leg of side table.

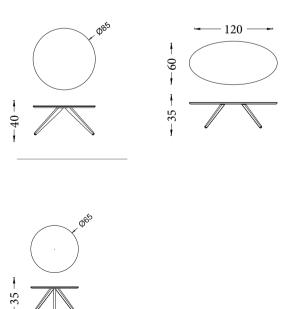


KULACOFFEE TABLE



- * Polished wood veneer side table top.
- * Lacquared over Beech massive leg of side table.

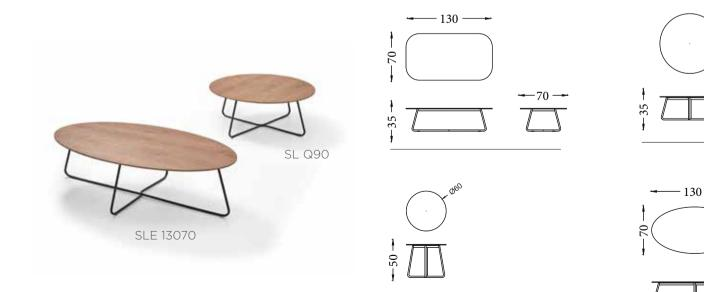




SAL COFFEE TABLE



- * 8mm melamine side table top.
- * Elektrostatic paint or chrome coating Cnc twist 13mm diameter metal pipe side table legs.

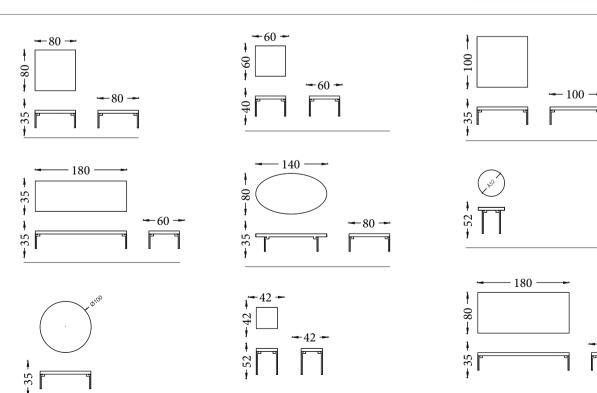


TAV COFFEE TABLE



- * Polished wood veneer side table top.
- * Electrostatic paint or chrome coating 40*10mm metal profile leg of side table.

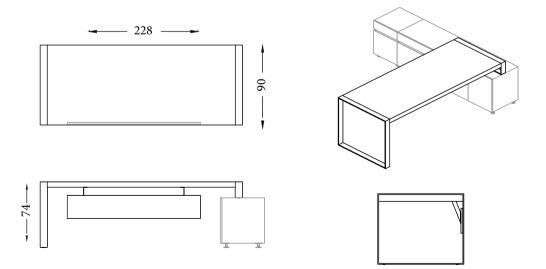




NORM EXECUTIVE DESK



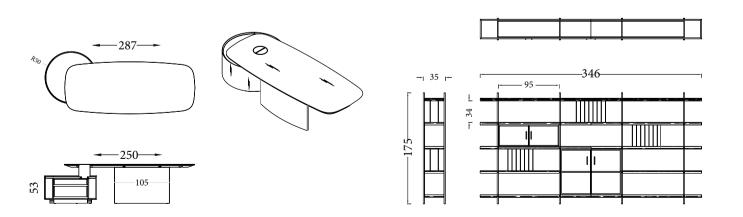
- * Wood veneer over Mdf table.
- * 80*10mm electrostatic painted metal llama table leg.
- * 40*40mm powder-coated metal profile table records.
- * Modesty Panel includes in the tables



PLAN EXECUTIVE DESK



- * Wood veneer over Mdf table and caisson
- * Powder-coated ,front leg of table twisted DKP metal sheet , metal construction
- * Bookcase shelves wood veneer over Mdf
- * Library cabinets lacquered paint over Mdf.
- * 19 mm Q library Electrostatic painted metal construction
- * 6mm diameter powder-coated metal rack holder.



LINK EXECUTIVE DESK



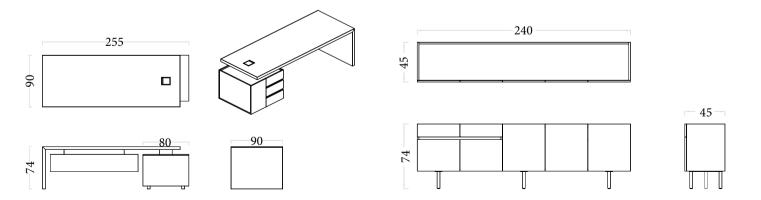
- * 8mm melamine side table top.
- * Elektrostatic paint or chrome coating Cnc twist 13mm diameter metal pipe side table legs.

140 50 90 45

FORMA EXECUTIVE DESK



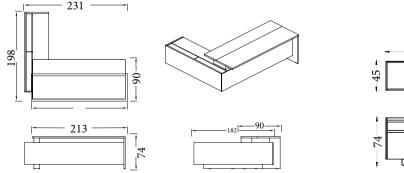
- * 18 mm melamine.
- * Used elektrostatic painted aluminium injection handle on the door & shelf of the etager
- * Used 5 cm plastic adjustable height leg of cabinet on the etager leg.
- * There are 3 pieces drawer, 2 pieces door, on the etager .
- * Rails of drawer 40mm teleskopic rail.
- * Opened place for cable cover on the etager table top.

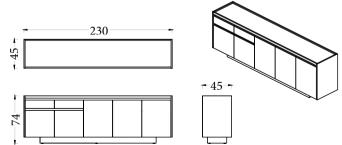


RIO EXECUTIVE DESK



- * Table,etager & console all in melamine
- * Pad part of table covered by leather
- * Titus push-open mechanism system has been used on the console & etager doors
- * There are 2 pieces cable door with corner ring +C128a 87 cm on the etager
- * Drawer rails of etager 30mm teleskopic push-open rail

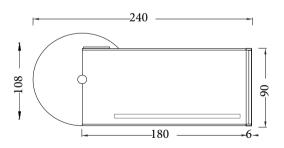


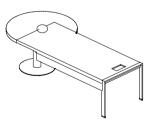


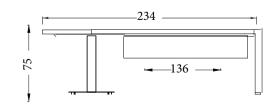
M-LINK EXECUTIVE DESK



- * Table,etager & console all in melamine
- * Pad part of table covered by leather
- * Titus push-open mechanism system has been used on the console & etager doors
- * There are 2 pieces cable door with corner ring +C128a 87 cm on the etager
- * Drawer rails of etager 30mm teleskopic push-open rail











FABRIC SELECTION

Fabric Selection - Era



^{*} Composition; 100% Polyester, Non metallic dyestuffs

Fabric Selection - Xtreme



^{*} Composition; 100% Recycled Flame Retardant Polyester

^{*} Abrasion Resistance; Heavy duty / 10 year guarantee Independently certified to 100.000 Martindale cycles

^{*} Flammability; EN 1021 - 1 (cigarette), EN 1021 - 2 (match) BS 7176 Low Hazard, EN 13501-1 Adhered Class B, s1, d0, EN 13501 - 1 Un- adhered Class C, s1, d0.

^{*} Abrasion Resistance; 100.000 Martindale Cycles

^{*} Flammability; BS EN 1021 - 1:2006 (cigarette), BS EN 1021 - 2:2006 (match), BS 7176:2007 Low Hazard, BS 7176:2007 Medium Hazard, BS 5852: 2006 Section 4 Ignition Source 5, DIN 4102 B1, NF D 60-031 : 2006, NF - P - 92 - 507 M1, UNI 8456 & 9174 Classe 1

Fabric Selection - X2



Formula **AK017**

Acute AK009

NF D 60-013 : 2006, NF - P - 92 - 507 M1 UNI 8456 & UNI 9174 Classe 1

Fabric Selection - Yorkshire



^{*} Composition; 100% Pes

^{*} Composition; 100% Recycled Flame Retardant Polyester

^{*} Abrasion Resistance; 100,000 Martindale Cycles

^{*} Flammability; BS EN 1021 - 1 2006 (cigarette), BS EN 1021 - 2 2006 (match), Ignition Source 5, DIN 4102 B1,

^{*} Abrasion Resistance; 35.000 Martindale Cycles

^{*} Piling; EN ISO 12945- 2 4 - 5 Colour

^{*} Colour Fastness To Rubbing EN ISO -105 x 12

Fabric Selection - Mastiff



Fabric Selection - Blazer

Edinburgh CUZ1Y Oxford CUZ09



Fabric Selection - Synergy



^{*} Composition; 95% Virgin Wool, 5% Polyamide

BS 7176 Low Hazard, BS 7176, NF D 60-031

^{*} Abrasion Resistance; 10 year guarantee Independently certified to 100,000 Martindale cycles

 $^{^{\}ast}$ Flammability; EN 1021 - 1 (cigarette), EN 1021 - 2 (match),

Fabric Selection - Sinsole




- * Composition; Polyurethane 2%, Polyinyl 29%, Polyester 19%.
- * Abrasion Resistance; 22.000 Martindale Cycles
- * Light Fastness; ISO 105B02 >4 BW

Solid Wood Coating



Lacquer



Metal



Melamine



199

NOTES

